
Hored

POST HOLE DIGGER

Model 22-63
PARTS BOOK



JULY, 1963

TRACTOR AND IMPLEMENT OPERATIONS (U.S.)
FORD TRACTOR DIVISION FORD MOTOR COMPANY

BIRMINGHAM, MICHIGAN

- MODEL INDEX

Model No.	Description	Page No.
00 (0	T 1 D 17.7 D.1	7
22-63	Ford Post Hole Digger	Ţ
22-64	9" Auger Assembly W/Replaceable Plain Edge	6
22 – 65	9" Auger Assembly W/Replaceable Serrated Edge	6
22-66	10" Auger Assembly W/Replaceable Plain Edge	6
22-67	10" Auger Assembly W/Replaceable Serrated Edge	e 6 .
22 – 68	12" Auger Assembly W/Replaceable Plain Edge	6
22 – 69	12" Auger Assembly W/Replaceable Serrated Edge	e 6
22-72	4" Auger, 42" Long W/Welded Plain Cutting Edge	e 8
22-73	6" Auger, 42" Long W/Welded Plain Cutting Edge	e 8
22-74	9" Auger, 42" Long W/Plain Cutting Edge	8
22– 75	9" Auger. 42" Long W/Serrated Cutting Edge	8
22 – 76	10" Auger, 42" Long W/Plain Cutting Edge	8
22 – 77	10" Auger, 42" Long W/Serrated Cutting Edge	8
22–7 8	12" Auger, 42" Long W/Plain Cutting Edge	8
22 - 79	12" Auger, 42" Long W/Serrated Cutting Edge	8
22-80	14" Auger, 42" Long W/Plain Cutting Edge	8
22-81	14" Auger, 42" Long W/Serrated Cutting Edge	8
22-82	18" Auger, 42" Long W/Plain Cutting Edge	8
22-83	18" Auger, 42" Long W/Serrated Cutting Edge	. 8,
22-84	24" Auger, 42" Long W/Plain Cutting Edge	8
22-85	24" Auger, 42" Long W/Serrated Cutting Edge	

GROUP INDEX

Group No.	Name	Page No.
1-1 1-2 1-3 1-4 1-4	Frame Assembly Gear Housing Assembly Power Drive Parts Auger Assemblies Extra Equipment	1 2 4 6 8,10

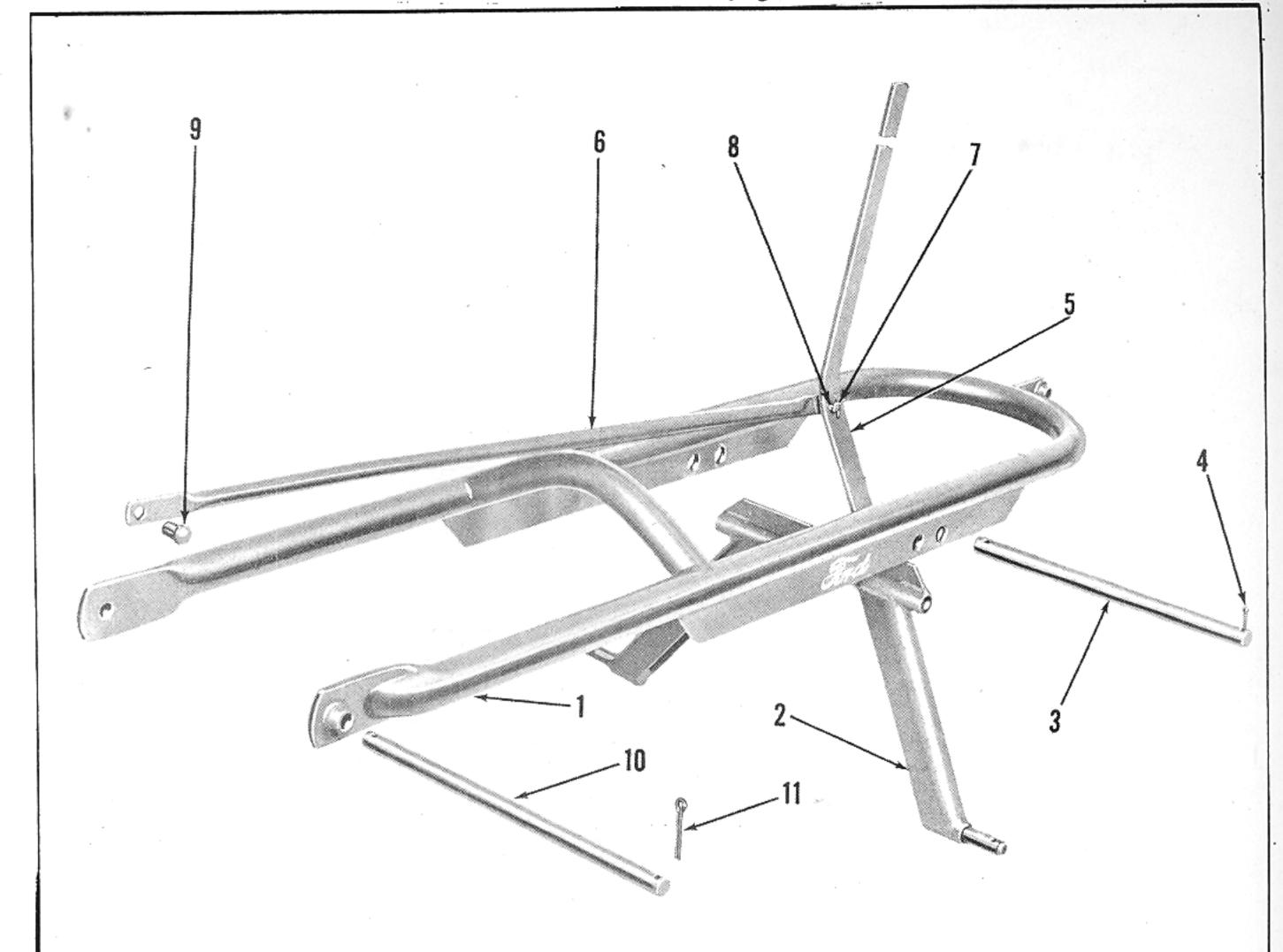
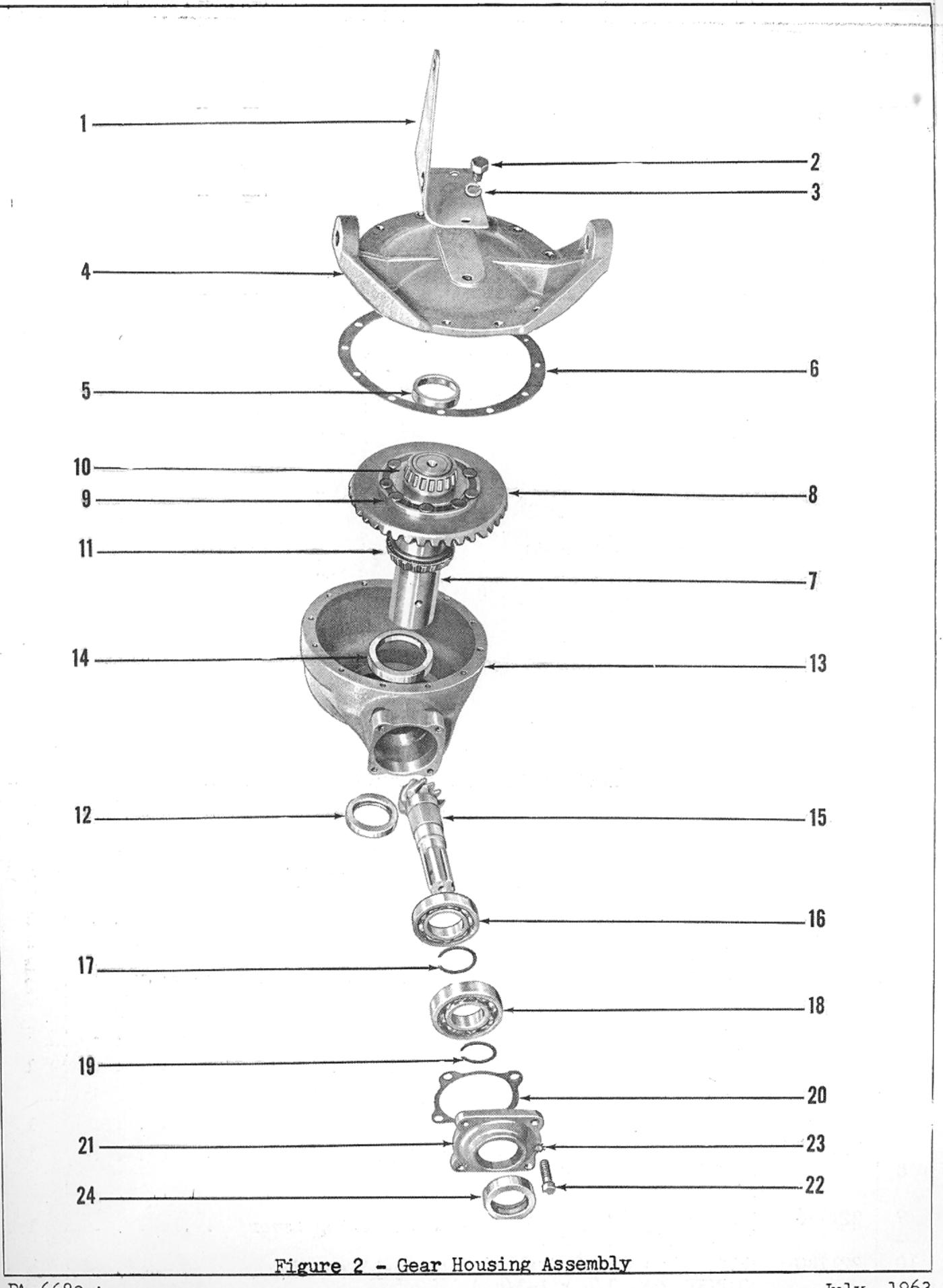


Figure 1 - Frame Assembly

FIG.	PART NO.	NAME AND DESCRIPTION	QTY. REQ.
		GROUP 1-1 FRAME ASSEMBLY	22-63
1 2 3 4	114321 114318 114319	FRAME, Digger (Welded Assembly)	1 1 2
5 -	221788	HANDLE, Control	1
6 7 8	221787 221777	LINK, Centering	1
9 - 10 11	221776 221780	PIN, 1/2 Drld Headed) Link to Centering Lever COTTER PIN, 1/8 x 1) PIN, 3/4 x 15.40 Drilled) Gear Box to Frame	2



PA-6680-A

July, 1963

			· ·
FIG.	PART NO.	NAME AND DESCRIPTION	QTY. REQ.
.0		GROUP 1-2 GEAR HOUSING ASSEMBLY	22-63
1 2 3	221786	LEVER, Centering	2
-	221815	GEAR BOX ASSEMBLY, Post Hole Digger	1
4	101738	COVER AND CUP ASSEMBLY	1
5	NCB-44136-A		1
6 -	221803 101686 304722-58	GASKET, .015 Gear Box Cover	AR AR 12
7 8 9	221810 2 21 806	SPINDLE, Driven	1 1 9
10	TDAR-1201-A 221812	CONE, Bearing	1
12 13	7-EQH-4676 101737 101739	SEAL, Oil	1 1
ולנ	221813	Includes: CUP, Driven Shaft Bearing	1
15 16 17 18 19	221808 BB-7025 221802 144475 220953	PINION, Driving BEARING ASSEMBLY, Inner Pinion RING, External Snap BEARING ASSEMBLY, Outer Pinion RING, External Snap	1 1 1 1
20 21 22 23	221804 221807	GASKET, Bearing Retainer	1 1
24	101736	SEAL, Oil	1 2
11.01			

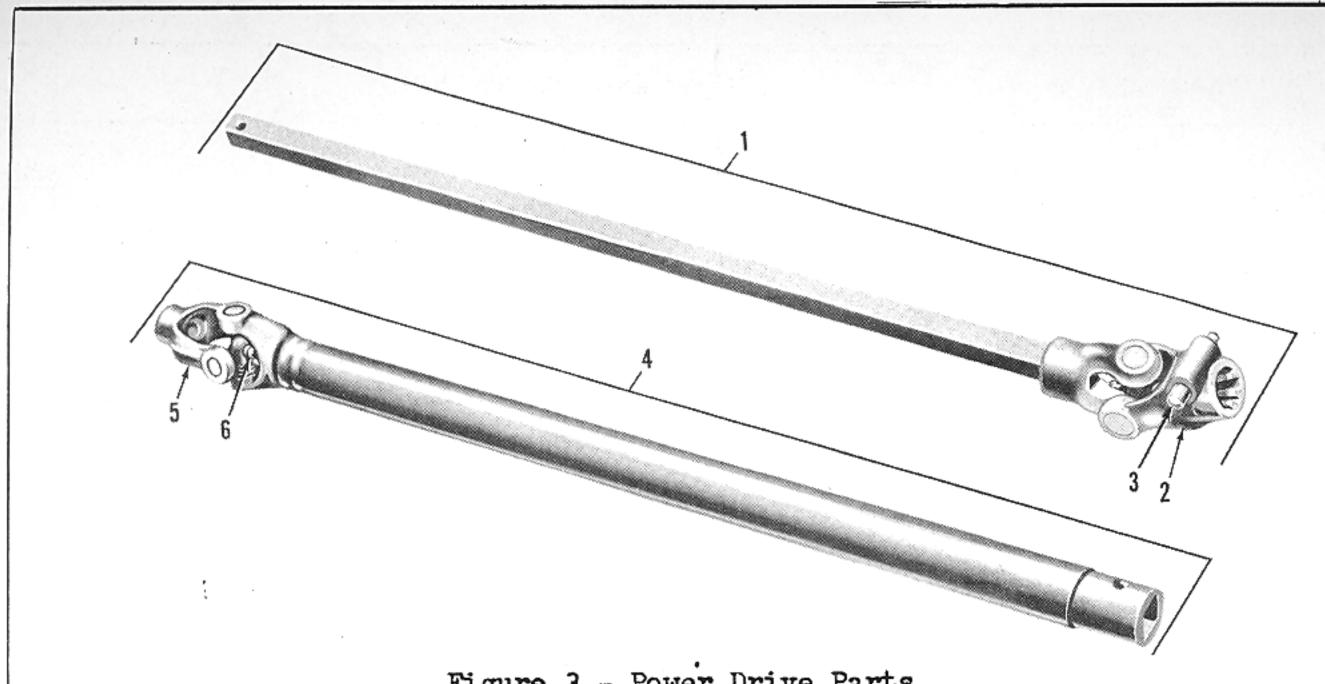


Figure 3 - Power Drive Parts

FIG.	PART NO.	NAME AND DESCRIPTION	QTY. REQ.
		GROUP 1-3 POWER DRIVE PARTS	22-63
1	221790	JOINT AND SHAFT ASSEMBLY, Universal	1
2	149147	YOKE, Universal Joint (Splined)	1
-	148357	KIT, Universal Service	1
-	146835 146834 146837	Includes Center Cross plus: CUP ASSEMBLY, Needle W/Cork	4 4 1
3	149116	PIN ASSEMBLY, Lock	1
-	149079 148466	RING, Lock Pin Retainer	1
14	221791	JOINT AND TUBE ASSEMBLY, Universal	1
5	221778	YOKE, Universal Joint	1
-	148357	KIT, Universal Service	1
- - 6	146835 146834 146837	CUP ASSEMBLY, Needle W/Cork RING, Lock SEAL, Bearing FITTING, Lube, 1/8 - 27 x 29/32, 67-1/2°	14 14 1
-		FITTING, Lube, 1/4 - 28 x 1/2 Str - Shaft Lube Fitting	1

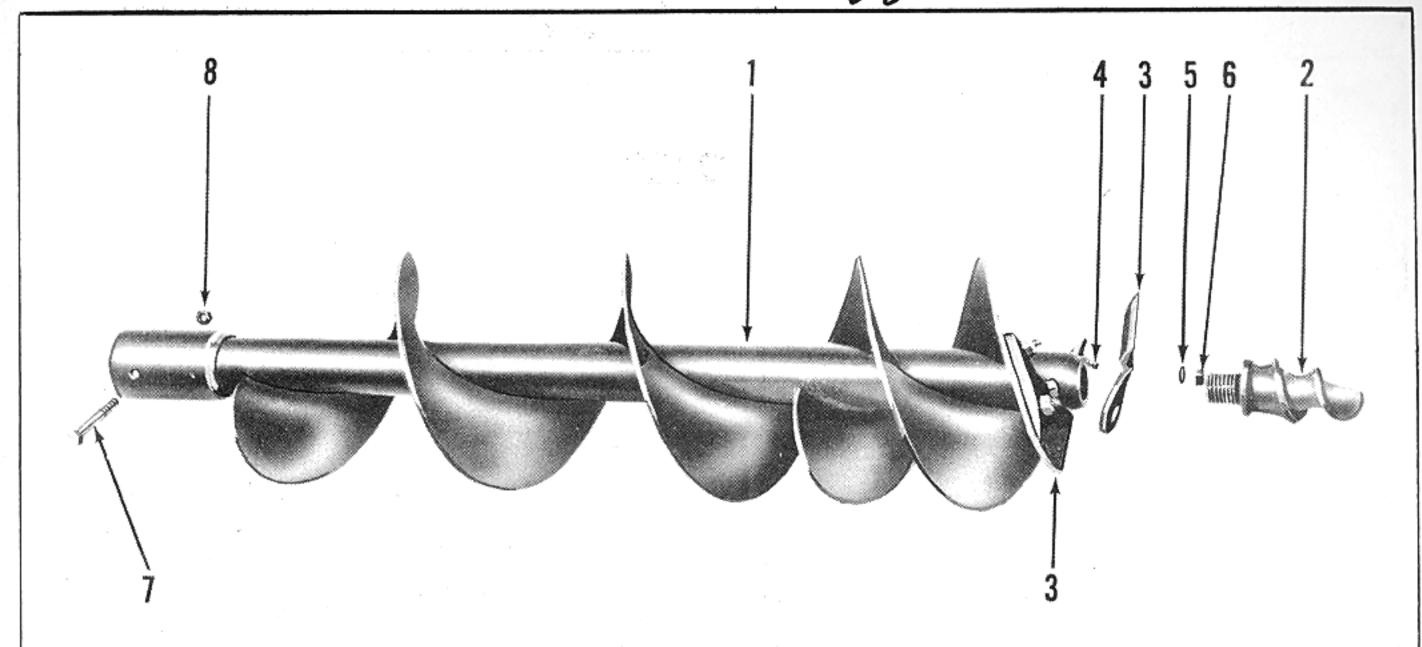
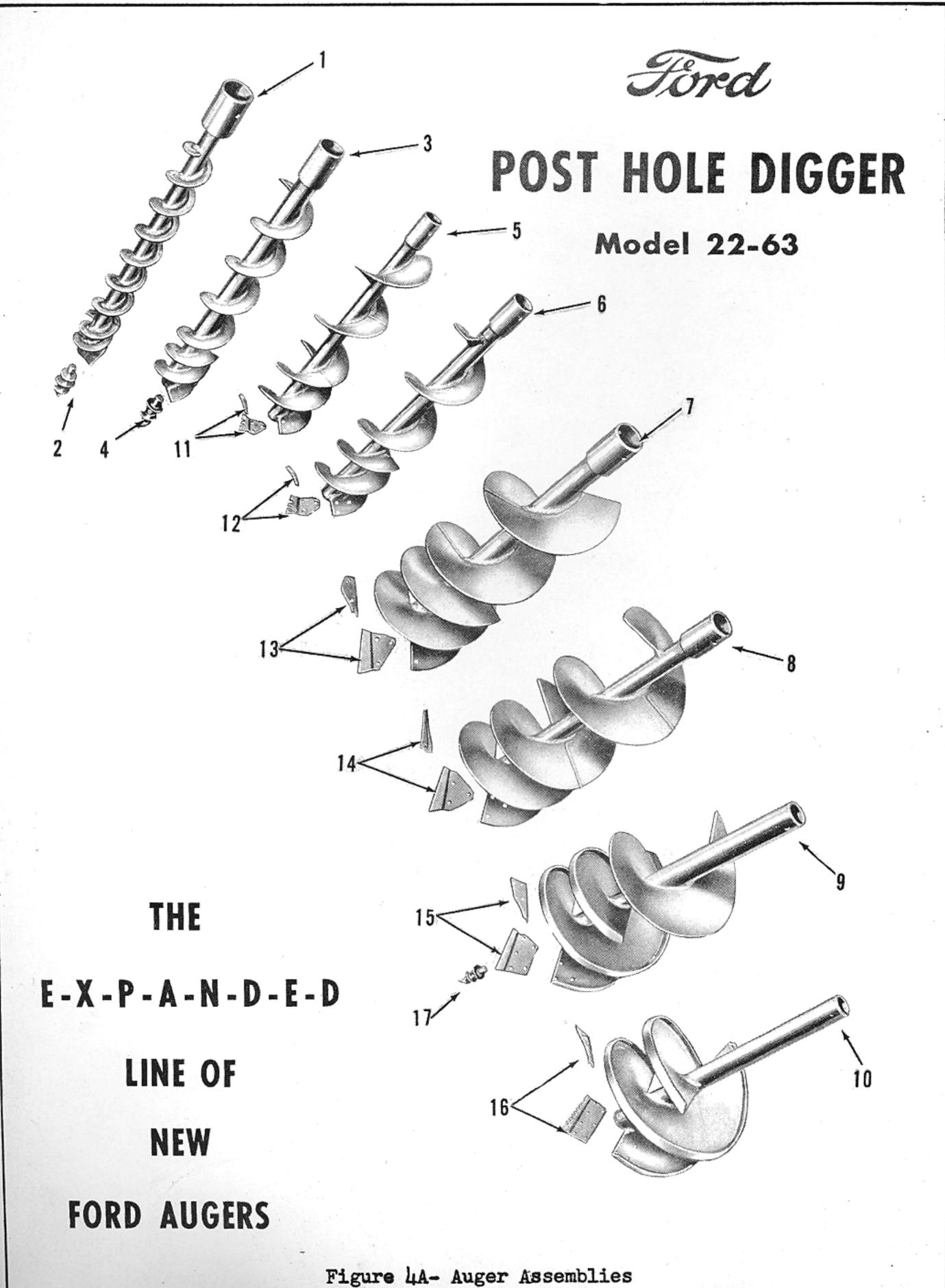


Figure 4 - 42" Auger Assembly

FIG.	PART NO.	NAME AND DESCRIPTION	QTY. REQ.
		GROUP 1-4 AUGER ASSEMBLIES	
		Model 22-64 Auger Assembly W/Replaceable Plain Edge 9"	
		Model 22-65 Auger Assembly, W/Replaceable Serrated Edge 9"	
		Model 22-66 Auger Assembly, W/Replaceable Plain Edge 10"	
		Model 22-67 Auger Assembly, W/Replaceable Serrated Edge 10"	
		Model 22-68 Auger Assembly, W/Replaceable Plain Edge 12"	
		Model 22-69 Auger Assembly, W/Replaceable Serrated Edge 12"	

FIG.	PART NO.	NAME AND DESCRIPTION	QTY. REQ.
		GROUP 1-4 AUGER ASSEMBLIES (Cont'd)	22-63
1		AUGER ASSEMBLIES (Order by Model Number)	1
2	5517173	POINT, Auger	1
3	107880 107881 107882	EDGE, Plain Cutting - For 9" Auger	2 1 1
-	107885 107884 107883	EDGE, Plain Cutting - For 10" Auger	2 1 1
-	107887 107888 107889	EDGE, Plain Cutting - For 12" Auger	2 1 1
4 5 6		BOLT, 3/8 - 16 x 1 Carr) LOCKWASHER, 3/8) Edge to Flight Assembly NUT, 3/8 - 16 Hex)	6
7 - 8	1 07328	BOLT, 7/16 - 11 x 4 Hex Hd) (Shear) LOCKWASHER, 7/16) Auger to Gear Box	1
		EXTRA EQUIPMENT	
-	221591 107328	EXTENSION, Auger BOLT, 7/16 - 14 x 4 Hex Hd) (Shear) NUT, 7/16 - 14 Hex Extension Spline	1
-	221799 NCA-22218-1 303943 111856	FMD ATTACHING PARTS (Use Components below) SPACER, .88 ID x 1-1/8 OD x 1.72 Lower Link Pin SPACER, .76 ID x 1 OD x .62) PIN, 3/4 x 3-3/4 Drld Rivet) Upper Link Pin PIN, Self Locking)	2 2 1 1
		solidaesak majuda -aj swedit	-
्रेर्ट्.			M



PA-6680-A